Place by Bisley

Specification



Introducing Place by Bisley – a collection of framed shelves that bring style, colour and extra organisation to your workspace.

Simple yet functional, the range comprises of five individual shelf options, from single, double and triple tiered shelves and an option with a handy cork pinboard to display your notices or keepsakes.

With a distinct, bold silhouette, Place shelves have been designed without visible welds or fastenings to ensure a clean surface finish. Hidden supports provide extra strength while reducing the weight of the frames, and once mounted to a wall, the offset design gives the illusion of a floating framed shelf.

Incredibly strong, yet slimline and sleek, Place shelves have been crafted from sustainable steel to last a life-time. Available in our largest paint palette, your additional workspace shelving can complement your existing colour scheme or become the perfect opportunity to create a colour statement, adding personal touches with your own dressings and smaller office essentials.





Features & Benefits

Extensive offering – There are five stylish shelf options to 'mix n match' to create your desired look. From single to triple tiered shelves, to an additional corkboard option for both storage and display purposes.

Versatile– Whether at home or in the workplace, there's always the perfect place for this collection. The minimal design can be accessorised just as you like, and looks great both in the office, or in your kitchen, hallway, or bedroom.

Easy installation – With discreet, hidden fixings that only require two screws, installation is quick and simple, leaving no room for unsightly brackets and screws.

Colourful – The Place by Bisley collection is available in our most extensive paint palette, Vision, meaning you can create beautiful colour combinations, or stick with cool, calming neutrals to perfectly suit your space.

Considered - Designed to complement many of our existing products, these timeless, distinct steel shelves can become an extension of your larger storage system, and bring style, colour and extra organisation to your workspace.

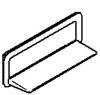
Practical – Each Place shelf is lightweight and offers a practical, sturdy surface area to display your favourite personal items, or smaller office essentials.

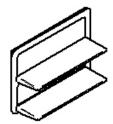
Range overveiw

Single shelf



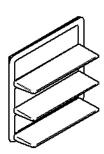
Offset shelves

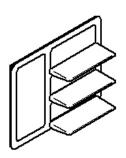




Triple shelves

Cork board and shelves







Single Shelf

H: 216mm (8.5") W: 569mm (22.4") D: 18mm (0.7")

Description Product Code

PS1SF Place single shelf



Double Shelves

H: 400mm (15.7") W: 569mm (22.4") D: 23mm (0.9")

Product Code Description

PD2DF Place double shelf



PS2DF

Offset Shelves

H: 400mm (15.7") W: 569mm (22.4") D: 23mm (0.9")

Product Code Description

PS2OS Place offset shelf



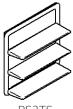
PS2OS

Triple Shelves

H: 569mm (22.4") W: 569mm (22.4") D: 23mm (0.9")

Product Code Description

PS3TS Place triple shelf



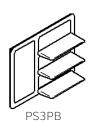
PS3TS

Cork board

H: 569mm (22.4") W: 696mm (27.4") D: 23mm (0.9")

Product Code Description

PS3PB Place Cork board and shelves



Specification Notes

Locking options

There are no locking options available for Place by Bisley.

Finish options

Place is available from the Vision paint palette.



Additional information

Fixings are not included

