Bridge Specification



Bridge by Bisley, the modern credenza that brings together storage, stowage and room division in one seamless system.

Inspired by the traditional meeting room credenza, but re-imagined for the contemporary office and work styles, Bridge connects flexible spaces together.

At Bisley, we understand your workday needs to flow. With the ability to provide multiple functions in multiple spaces, Bridge can be used as an unobtrusive space divider, a meeting room credenza, a 'skyline' style welcome setting, or a spontaneous breakout area.

Its breadth of steel colours, wood textures and vibrant fabrics means that the fun is in creating exactly what you imagined. With quality stowage at its heart, Bridge bridges the gaps in your working day.



Features

Available as pre-defined settings or build your own.

Bases available in three widths and two depths.

Choice of four legs and two handle styles.

Choice of 34 paint colours, seven laminate finishes and over 100 fabric options.*

Choice of back panel options.

Ability to mix materials.

Soft-close doors.

Smart rebate joint detail.

Option to add discreet cable management.

Concise range of accessories available.

Option to add a lock to top drawers.

Five-year guarantee.

Made in the UK.

*where fabric options are required

Benefits

Customisable – Create a unique design with a choice of paint, laminate, fabric and leather finish options for each module on your Bridge unit.*

Configurable – Configure your own unique Bridge unit to fit the needs of your workplace.

Colourful – Breadth of paint and laminate finishes gives you unlimited possibilities whether in a causal or more formal settings.

Specify - The range of closure options provides storage, stowage and display capabilities.

Multi-purpose – Bridge can be configured to support multiple functions in the workplace. Whether that be a welcome area, meeting room credenza or as a room divider.

Secure – Option to specify locked top drawers for safe storage of office and personal items.

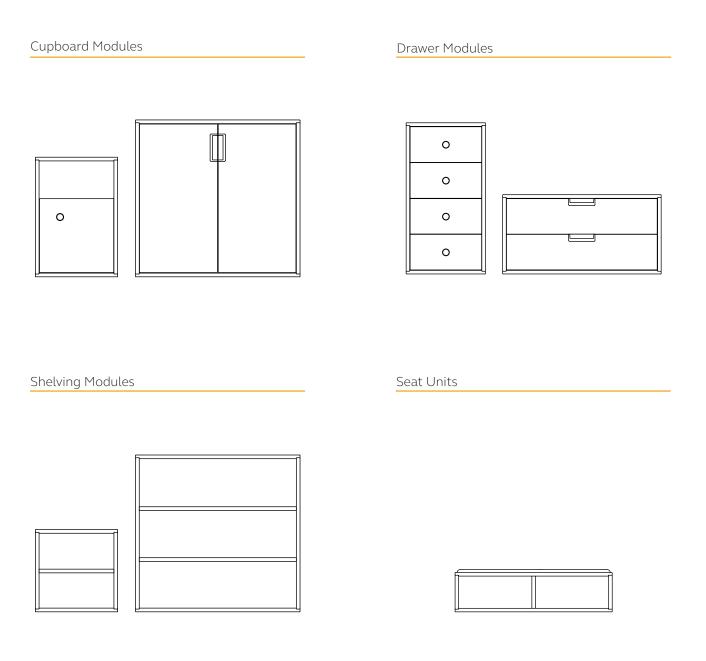
Provides perch points – The addition of a seat pad module supports impromptu catchups, waiting areas or a space to take five.

*where each module allows

Range Overview

Bridge is available as a range of pre-defined suggested settings, or you can create your own unique configuration. A choice of drawers, cupboards, shelves and a seat pad unit provide storage, display and a handy perch point.

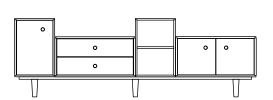
Below is a range of all the closure options available. All modules are available in a range of heights, widths and a choice of both handle options where applicable.

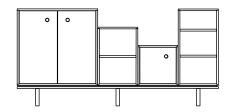


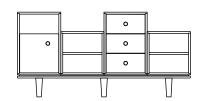
Our suggested settings are split into three categories:

Space Divider

Utilise the dual facing nature to create division and wayfinding.

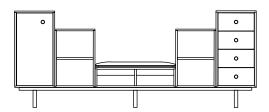


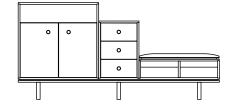


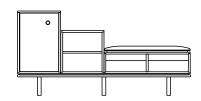


Skyline

Ideal for welcome areas and 'breakout zones'.

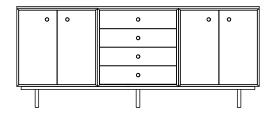


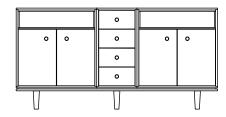


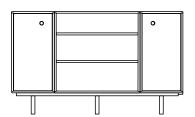


Credenza

Inspired by the traditional meeting room credenza for the contemporary office. $\label{eq:contemporary}$







Bases - Full Width D: 400mm (15.7")

Product Code	Description	Width	
BRB16FW	Full width base	1600mm (63")	
BRB16FWCM	Full width base with cable management tray	1600mm (63")	
BRB20FW	Full width base	2000mm (78.7")	
BRB20FWCM	Full width base with cable management tray	2000mm (78.7")	BRB16FW
BRB24FW	Full width base	2400mm (94.5")	
BRB24FWCM	Full width base with cable management tray	2400mm (94.5")	
Bases - Inset Base			D: 342mm (13.5")
Product Code	Description	Width	
BRB16IN	Inset base	1512mm (59.5")	
BRB16INCM	Inset base with cable management tray	1512mm (59.5")	
BRB20IN	Inset base	1912mm (75.3")	
BRB20INCM	Inset base with cable management tray	1912mm (75.3")	BRB20IN
BRB24IN	Inset base	2312mm (91")	
BRB24INCM	Inset base with cable management tray	2312mm (91")	
Cable Management	Tray (To be retrofitted to existing base)		

Legs (Requires one set per base)

BRB20CM

BRB16CM

Product Code	Description	Height	Width	
BRLWD	Wooden dowel leg	175mm (6.9")	35mm (1.4")	
BRLST	Steel tube leg	175mm (6.9")	35mm (1.4")	
BRLSF	Steel formed leg	175mm (6.9")	60mm (2.4")	
BRLSSI	Steel skid leg	175mm (6.9")	44mm (1.7")	BRLWD

BRB24CM

Cupboard Modules

OULES W: 400mm (15.7") D: 400mm (15.7")

Product Code	Description	Height	
BRM0404RFDRW	Full cupboard door, right hand open with round wood handle	400mm (15.7")	
BRM0404RFDFRW	Full cupboard door, right hand open with fabric back panel and round wood handle	400mm (15.7")	BRM0404RFDRW
BRM0404LFDRW	Full cupboard door, left hand open with round wood handle	400mm (15.7")	

Product Code	Description	Height	
BRM0404LFDFRW	Full cupboard door, left hand open with fabric	400mm (15.7")	
	back panel and round wood handle		
BRM0406RFDRW	Full cupboard door, right hand open with round	582mm (23")	
	wood handle		BRM0406RFDRW
BRM0406RFDFRW	Full cupboard door, right hand open with fabric	582mm (23")	
	back panel and round wood handle		
BRM0406LFDRW	Full cupboard door, left hand open with round	582mm (23")	
	wood handle		
BRM0406LFDFRW	Full cupboard door, left hand open with fabric	582mm (23")	
	back panel and round wood handle		
BRM0406RSDRW	3/4 cupboard door, right hand open with round	582mm (23")	
	wood handle		
BRM0406RSDFRW	3/4 cupboard door, right hand open with fabric	582mm (23")	
	back panel and round wood handle		BRM0406RSDRW
BRM0406LSDRW	3/4 cupboard door, left hand open with round	582mm (23")	
	wood handle		
BRM0406LSDFRW	3/4 cupboard door, left hand open with fabric	582mm (23")	
	back panel and round wood handle		
BRM0408RFDRW	Full cupboard door, right hand open with round	763mm (30")	
	wood handle		
BRM0408RFDFRW	Full cupboard door, right hand open with fabric	763mm (30")	
	back panel and round wood handle		
BRM0408LFDRW	Full cupboard door, left hand open with round	763mm (30")	
	wood handle		BRM0408RFDRW
BRM0408LFDFRW	Full cupboard door, left hand open with fabric	763mm (30")	
	back panel and round wood handle		
BRM0408RSDRW	3/4 cupboard door, right hand open with round	763mm (30")	
	wood handle		
BRM0408RSDFRW	3/4 cupboard door, right hand open with fabric	763mm (30")	
	back panel and round wood handle		
BRM0408LSDRW	3/4 cupboard door, left hand open with round	763mm (30")	
	wood handle		
BRM0408LSDFRW	3/4 cupboard door, left hand open with fabric	763mm (30")	
	back panel and round wood handle		BRM0408LSDRW

Product Code	Description	Height	
BRM0804FCDRW	Full double cupboard doors with round wood handles	400mm (15.7")	
BRM0804FCDFRW	Full double cupboard doors with fabric back panel and round wood handles	400mm (15.7")	
BRM0806FCDRW	Full double cupboard doors with round wood handles	582mm (23")	BRM0806FCDFRW
BRM0806FCDFRW	Full double cupboard doors with fabric back panel and round wood handles	582mm (23")	
BRM0806SCDRW	3/4 double cupboard doors with round wood handles	582mm (23")	
BRM0806SCDFRW	3/4 double cupboard doors with fabric back	582mm (23")	
BRM0808FCDRW	panel and round wood handles Full double cupboard doors with round wood	763mm (30")	
BRM0808FCDFRW	handles Full double cupboard doors with fabric back	763mm (30")	
BRM0808SCDRW	panel and round wood handles 3/4 double cupboard doors with round wood	763mm (30")	
BRM0808SCDFRW	handles 3/4 double cupboard doors with fabric back	763mm (30")	
	panels and round wood handles		



Drawer Modules

W: 400mm (15.7") D: 400mm (15.7")

Product Code	Description	Height	
BRM0404DRWRW	Unit with two 182mm (7.2") drawers with	400mm (15.7")	
	round wood handles		
BRM0404DRLRW	Unit with two 182mm (7.2") drawers with lock	400mm (15.7")	
	and round wood handles	В	RM0404DRWRW
BRM0404DRWFRW	Unit with two 182mm (7.2") drawers with fabric	400mm (15.7")	
	back panel and round wood handles		
BRM0404DRLFRW	Unit with two 182mm (7.2") drawers with lock,	400mm (15.7")	
	fabric back panel and round wood handle		
BRM0406DRWRW	Unit with three 182mm (7.2") drawers with	582mm (23")	
	round wood handles		
BRM0406DRLRW	Unit with three 182mm (7.2") drawers with lock	582mm (23")	
	and round wood handles		
BRM0406DRWFRW	Unit with three 182mm (7.2") drawers with	582mm (23")	
	fabric back panel and round wood handles		
BRM0406DRLFRW	Unit with three 182mm (7.2") drawers lock,	582mm (23")	
	fabric back panel and round wood handles		
BRM0408DRWRW	Unit with four 182mm (7.2") drawers with	763mm (30")	
	round wood handles		
BRM0408DRLRW	Unit with four 182mm (7.2") drawers with lock	763mm (30")	
	with round wood handles		
BRM0408DRWFRW	Unit with four 182mm (7.2") drawers with fab-	763mm (30")	
	ric back panel and round wood handles		
BRM0408DRLFRW	Unit with four 182mm (7.2") drawers with lock,	763mm (30")	
	fabric back panel with round wood handles		
		W: 800mm (31.5")	D: 400mm (15.7")

Product Code	Description	Height	
BRM0804DRWRW	Unit with two 182mm (7.2") drawers with	400mm (15.7")	
BRM0804DRLRW	Unit with two 182mm (7.2") drawers with lock	400mm (15.7")	BRM0804DRWRW
BRM0804DRWFRW	Unit with two 182mm (7.2") drawers with fabric back panel and round wood handles	400mm (15.7")	
BRM0804DRLFRW	Unit with two 182mm (7.2") drawers with lock, fabric back panel and round wood handles	400mm (15.7")	
BRM0806DRWRW	Unit with three 182mm (7.2") drawers with	582mm (23")	
BRM0806DRLRW	Unit with three 182mm (7.2") drawers with lock and round wood handles	582mm (23")	

Product Code	Description	Height	
BRM0806DRWFRW	Unit with three 182mm (7.2") drawers with	582mm (23")	
	fabric back panel and round wood handles		
BRM0806DRLFRW	Unit with three 182mm (7.2") drawers with	582mm (23")	*
	lock, fabric back panel and round wood handles		
BRM0808DRWRW	Unit with four 182mm (7.2") drawers with	763mm (30")	BRM0808DRWRW
	round wood handles		
BRM0808DRLRW	Unit with four 182mm (7.2") drawers with lock	763mm (30")	
	and round wood handle		
BRM0808DRWFRW	Unit with four 182mm (7.2") drawers with fab-	763mm (30")	
	ric back panel and round wood handles		
BRM0808DRLFRW	Unit with four 182mm (7.2") drawers with lock,	763mm (30")	
	fabric back panel and round wood handles		

Shelf Modules

W: 400mm (15.7") D: 400mm (15.7")

Product Code	Description	Height	
BRM04040BP BRM04060BP BRM04060BPF BRM04060BPF BRM04080BP	Shelf unit with one shelf Shelf unit with one shelf and a fabric back panel Shelf unit with one shelf Shelf unit with one shelf and a fabric back panel Shelf unit with two shelves	400mm (15.7") 400mm (15.7") 582mm (23") 582mm (23") 763mm (30")	BRM04040BP
BRM0408OBPF	Shelf unit with two shelves and a fabric back	763mm (30")	
	panel		

W: 800mm (31.5") D: 400mm (15.7")

Product Code	Description	Height	
BRM08040BP BRM08040BPF	Shelf unit with one shelf Shelf unit with one shelf and a fabric back panel	400mm (15.7") 400mm (15.7")	
BRM0806OBP	Shelf unit with one shelf	582mm (23")	
BRM0806OBPF	Shelf unit with one shelf and a fabric back panel	582mm (23")	BRM08040BP
BRM08080BP	Shelf unit with two shelves	763mm (30")	DRI 100040BP
BRM08080BPF	Shelf unit with two shelves and a fabric back	763mm (30")	
	panel		

Seat Unit W: 800mm (31.5") D: 400mm (15.7")

Product Code Description Height

BRM0802SPAF Seat unit with fabric seat pad 255mm (10")
BRM0802SPAL Seat unit with leather seat pad 255mm (10")

Decorative Tops

H: 18mm (0.8") D: 400mm (15.7")

BRT08M BRT12M BRT16M BRT20M BRT24M H: 800mm (31.5") H: 1200mm (47.2") H: 1600mm (63") H: 2000mm (78.7") H: 2400mm (94.5")

Accessories

Steel Box Inserts D: 400mm (15.7")

BRSIB0802 BRSIB0402 BRSIB0404 H: 181mm (7.1") H: 181mm (7.1") H: 364mm (14.3") W: 762mm (30.1") W: 362mm (14.3") W: 362mm (14.3")

Planter H: 120mm (4.7") W: 800mm (31.5") D: 400mm (15.7")

Product Code Description

BRPT08BL Planter top accessory with steel carcase, laminate wrap and ABS liner





Specification Notes

Locking options:

All Bridge units are listed as non locking, with the exception of drawer units with lockable top drawer (AB).

AB



Finish options:

All Bridge units are available in the Vision paint and wood palette.



Please note: Wood finish 'Black' (574) is not available.

Additional materials

Fabric back panels are available in Camira Blazer.

Seat pads are available in Camira Blazer and Futura leather.

Handle options





Round wood handles are available in three finishes:

808





Painted Inset handle

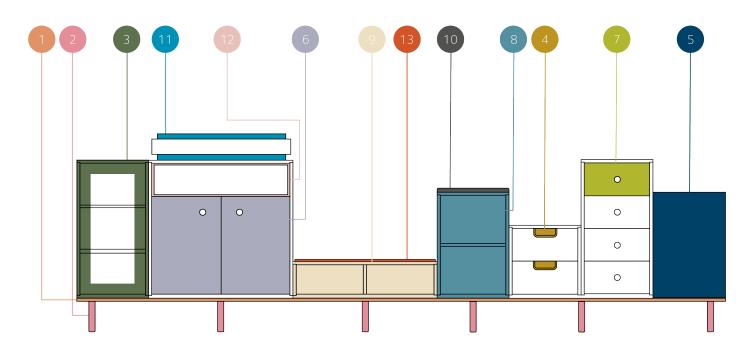
All Bridge units listed are specified with a round wood handle (RW).

A painted inset handle is also available, change 'RW' to 'BS'.

For example: BRM0406LFD**RW** becomes BRM0406LFD**BS**

Painted inset handle available in Vision paint palette

Finishes specification guide



- 1 Base
- 2 Legs
- 3 Carcase finish
- 4 Handle type
- 5 Back panels

- 6 Cupboard door fronts
- 7 Drawer fronts
- 8 Shelf modules
- 9 Seat unit
- 10 Decorative tops
- 11 Decorative planter top
- 12 Steel box inserts
- 13 Seat pad

